Segment Information

Information & Telecommunication Systems

Main Products and Services

Systems Integration Outsourcing Services Software Disk Array Subsystems Servers Mainframes Telecommunications Equipment

ATMs

Revenues and Profit Revenues (left scale) — Operating income ratio (right scale) = EBIT ratio (right scale)

Share of Revenues

FY2013

Overseas Revenue Ratio

Hitachi Virtual Storage Platform G1000



Main Products and Services

Thermal Power Generation Systems Nuclear Power Generation Systems Renewable Energy Power Generation Systems

Transmission & Distribution Systems

Revenues and Profit

Revenues (left scale) — Operating income ratio (right scale) = EBIT ratio (right scale)



Share of Revenues

FY2013

Overseas Revenue Ratio

FY2013



Main Products and Services

Industrial Machinery and Plants Elevators Escalators Railway Systems

Revenues and Profit

Revenues (left scale) — Operating income ratio (right scale) = EBIT ratio (right scale)



Share of Revenues

FY2013

Overseas Revenue Ratio

FY2013

Electronic Systems & Equipment

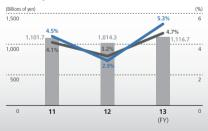


Main Products and Services

Semiconductor and LCDs Manufacturing Equipment Test and Measurement Equipment Advanced Industrial Products Medical Electronics Equipment Power Tools

Revenues and Profit

Revenues (left scale) — Operating income ratio (right scale) = EBIT ratio (right scale)



Share of Revenues

FY2013

Overseas Revenue Ratio

55%

Construction Machinery



Main Products and Services

Hydraulic Excavators Wheel Loaders Mining Machinery

Revenues and Profit

= EBIT ratio (right scale)

13 (FY) 11 12

Revenues (left scale) — Operating income ratio (right scale)

Share of Revenues

FY2013

Overseas Revenue Ratio

Hitachi Chemical's Industrial Li-ion Batteries

Main Products and Services

Semiconductor and Display Related Materials

Circuit Boards and Materials Automotive Parts (Molded Plastics, etc.) Energy Storage Devices

Specialty Steels

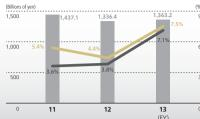
Magnetic Materials and Components High Grade Casting Components

and Materials Wires and Cables

Revenues and Profit

Revenues (left scale) — Operating income ratio (right scale)

= EBIT ratio (right scale)



Share of Revenues

FY2013

Overseas Revenue Ratio

FY2013



Hitachi Automotive Systems' Semi-Active Suspension System

Main Products and Services

Engine Management Systems Electric Powertrain Systems Drive Control Systems Car Information Systems

Revenues and Profit

Revenues (left scale) — Operating income ratio (right scale)

= EBIT ratio (right scale)



Share of Revenues

FY2013

Overseas Revenue Ratio

FY2013

Digital Media & Consumer Products*



Hitachi Appliances' Multi-split Air Conditioner "FLEXMULTI" (High-efficiency Model)

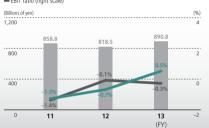
Main Products and Services

Air-Conditioning Equipment Room Air Conditioners Refrigerators Washing Machines

Optical Disk Drives Flat-Panel TVs

Revenues and Profit

Revenues (left scale) — Operating income ratio (right scale) = EBIT ratio (right scale)



Share of Revenues

FY2013

Overseas Revenue Ratio

FY2013

Others (Logistics and Other services)



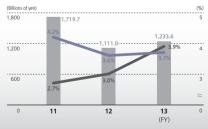
Main Products and Services

Logistics

Property Management

Revenues and Profit

Revenues (left scale) — Operating income ratio (right scale) = EBIT ratio (right scale)



Share of Revenues

FY2013

Overseas Revenue Ratio

FY2013

25%



Main Products and Services

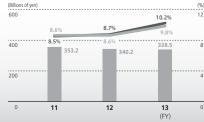
Leasing

Loan Guarantees

Revenues and Profit

Revenues (left scale) — Operating income ratio (right scale)

= EBIT ratio (right scale)



Share of Revenues

FY2013

Overseas Revenue Ratio

FY2013

^{*} Effective on April 1, 2014, the former "Digital Media & Consumer Products" was renamed "Smart Life & Ecofriendly Systems."